Architectural Sketching/Rendering Tour


1st year – B.Arch. Students 2018-2019

Date: 13.10.2018


Tour Itinerary – Places Visited

Day	Time	Location	Learning Outcomes/Details
$\begin{array}{c} \text{Day } 0-28^{\text{th}} \\ \text{October } 2018 \end{array}$	22:00 Hrs.	Vijayawada	Bus/train to Hyderabad
Day 1 – 29 th October 2018, MONDAY	04:00 Hrs.	Hyderabad	Pick up by Hotel Services
	08:00 Hrs.		Starting from hotel to the site
	09:00 Hrs.	Chowmahalla Palace	Heritage, Nizam Architecture
	12:00 Hrs.		Leaving palace
	12:00 - 13:00		Lunch
	13:30 Hrs.	Charminar	Heritage, Islamic Architecture, Market Place, Public
	19:00 Hrs.		Return to Hotel
Day 2 – 30 th October 2018 TUESDAY	08:00 Hrs.		Starting from hote1
	09:00 Hrs.	Golconda Fort	Public Place, Heritage
	11:30 Hrs.		Leaving from Golconda Fort
	12:00 Hrs.	Hitech City	Reaching Hitech City
	12:00 – 13:00 Hrs.		Lunch
	13:00 - 16:00		Modern Architecture, Public Place,
	13.00 = 10.00 Hrs.		Urban Sketching
	16:00 Hrs.		Leaving Hitech City
	16:30 Hrs.	Jubilee Hills	Sketching in Residential area
	18:30		Return to hotel
	08:00 Hrs.		Start from hotel
Day 3 – 31 st October 2018 WEDNESDAY	09:00 Hrs.	Nehru Zoological	Wildlife, Public Space, Landscape
	13:00 Hrs.	Park	Leaving park
	14:00 Hrs.	N.T.R Gardens,	Public Space, Landscapes, Urban
		Lumbini Park,	Sketching
	18:00 Hrs.	Tank Bund	Return to hotel
	22:00 Hrs.	Hyderabad	Bus/Train to Vijayawada
Day 4 – 1 st November 2018 Thursday	05:00 Hrs.	Vijayawada	Back to Home/Hostel


As a part of academic curriculum the students of 1styear of School of Architecture have been taken to the "**Rendering Tour**". The site visits covers the subjects of **Art Studio**helping them for a better understanding of the onsite sketching and enhancing their skills in sketching.



The places like Charminar and Chowmahalla Palace are chosen for their extensive ornamentation of the buildings. The places are also occupied with major number of tourists. Students can enhance their rendering techniques in **HERITAGE** structures.



The place like Golconda Fortis chosen for their massing of the building. The mighty structure can enhance the student in visualizing the **SCALE & PROPORTION** in the sketch.



Indira Gandhi Zoological Park is selected based on the amount of **LANDSCAPE** that is present in the park. Students can get an Idea of sketching landscapes on site.
